

PLATINUM 4800 SPORT YACHT



Look how our designers have excelled

he Riviera 4800 Sport Yacht when first launched made a real statement. For outstanding good looks and styling, she simply ... stood out. Now the 4800 Sport Yacht Series II Platinum Edition takes this movie-star magnetism into the next dimension.

A new exterior colour palette of silver, black and white conspires to bring artful lines into sharp relief. As befits a Platinum Edition model, it exudes elegance and power; as if bursting to break free from the marina into open water.

Topping it all off, the Riviera Platinum Silver hardtop and targa meld with the black wrap-around windshield, rakish black boot stripe and full length black hull windows to lend an air of sophisticated mystery.

Inspiring to look at, even more thrilling to command. Introducing the new Riviera 4800 Sport Yacht Series II Platinum Edition.



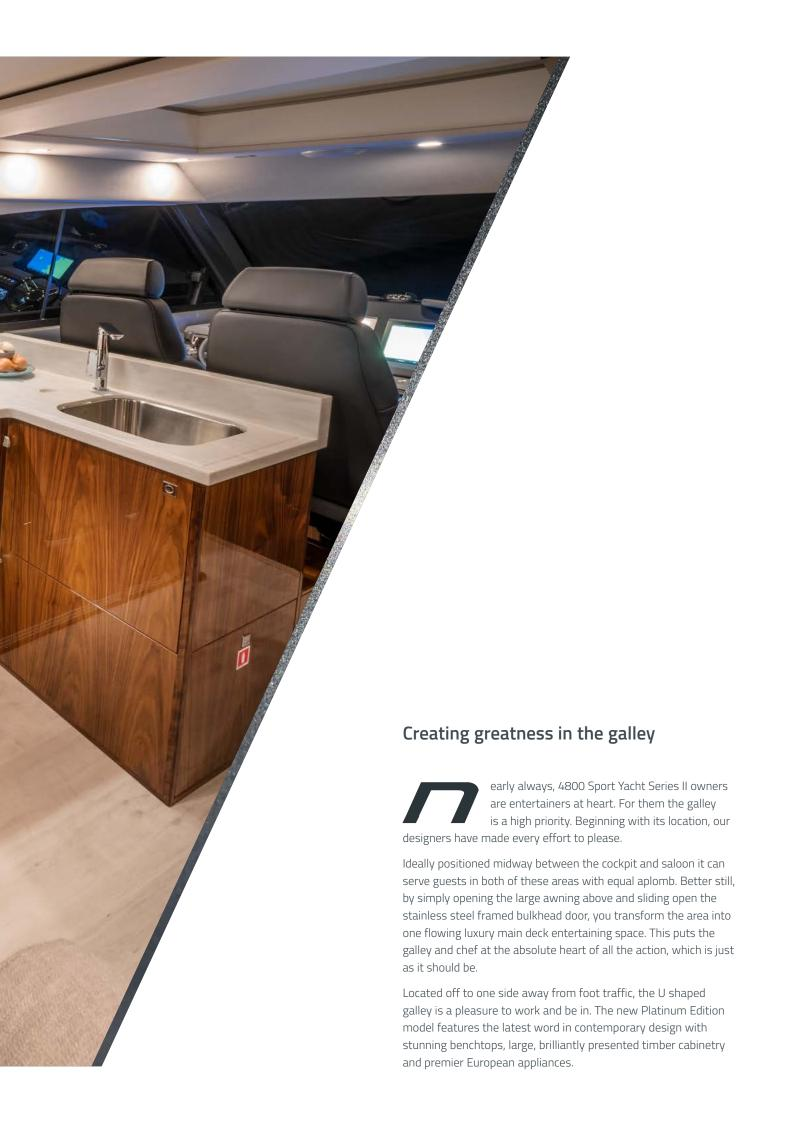














Luxury and light define the saloon

f the galley is the heart, the saloon is the soul. Step into a warm and inviting space flooded with light from sweeping tinted glass windows to port and starboard. Why settle for one spectacular view when you can have many?

Keeping you connected to the natural world is a push button electric sunroof overhead. Simply dazzling on starlit nights. You also have reverse cycle air conditioning and the option of opening side windows to fill the space with fresh sea air.

The L-shaped lounge to port, set around a handcrafted highly polished dining table, is plush, soft and welcoming. On your way to relaxing there you may wish to pause for refreshment at the saloon's newly designed cocktail cabinet. With bottle and glass drawers and more storage under a gas-assisted bench lid, it is quite the welcome addition.






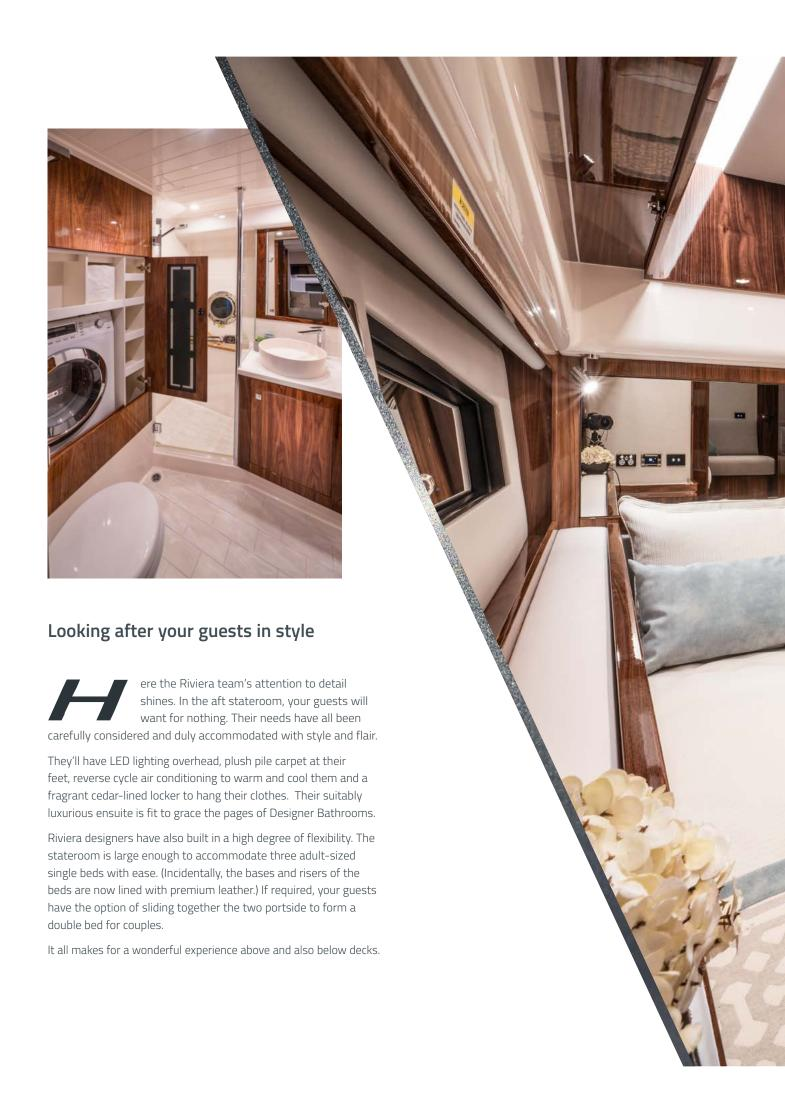






















Optional Premier design

Specifications

Length Overall (inc. swim platform and bow sprit)	15.51 m	50' 11"
Hull Length (Lh to ISO8666) *	13.93 m	45′ 8″
Beam (inc. gunwale)	4.61 m	15′ 1″
Maximum Draft (inc. props)	1.25 m	4' 1"
Dry Weight (approx.) **	18,565 kg	40,929 lb
Fuel Capacity ***	2,100 L	555 US gal
Water Capacity ***	400 L	106 US gal
Holding Tank Capacity ***	151 L	40 US gal
Sleeping Capacity	5 persons	
Cockpit Area	7.50 m ²	80.73 ft ²
Bridge Clearance	4.70 m	15′ 5″
Standard Engine Volvo Penta D8-IPS800 x 2	442 kW	600 hp each

^{*}Specifications may vary on a regional basis.

Specification clarification

- * Length of the hull (Lh) to ISO8666: Includes all structural and integral parts (ie. the moulded length of the hull). It excludes parts that can be removed in a non-destructive manner without affecting the structural integrity of the craft, (eg. pulpits, outdrives, driving platforms, rubbing strakes).
- ** Dry weight represents the estimated minimum weight of a yacht with standard engines and options, no fuel or water on board, no equipment or provisions and no personnel. The stated dry weight may be exceeded.
- *** Denotes net tank capacity. For useable capacity do not rely on more than 90% of tank capacity. Actual capacity will vary according to yacht trim and sea state. Speeds are subject to normal weather conditions, fuel and/or water levels, passengers and equipment loads.

Our care for your information

Due to the constant refinement of specifications and design by Riviera Australia, the information in this document may change without notice.

Specifications may vary with time and by region.

Some images or illustrations in this brochure may include options or custom details.

Please note that as safety equipment specifications or standards vary by country, this aspect of your purchase will need to be completed by yourself and or your Riviera representative.

Please refer to your Riviera representitive for specific warranty cover and the latest detailed list of inclusions and options prior to purchase.





